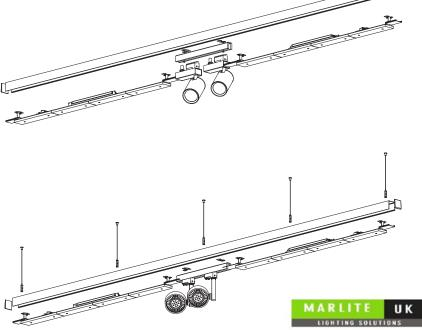


STRING SYSTEM





Index no.	Lumen output [lm]	Power [W]	Colour temp. [K]	CRI	Lifetime [H]	Warranty [Years]	MacAdam [SDCM]	Weight [kg]
STRING INSERT 4								
5411.6600/830	6600	44	3000	Ra > 80	50.000	5	3	1,80
5411.6600/840	6600	44	4000	Ra > 80	50.000	5	3	1,80
STRING INSERT 5								
5412.7500/830	7500	49	3000	Ra > 80	50.000	5	3	2,30
5412.7500/840	7500	49	4000	Ra > 80	50.000	5	3	2,30



Suspended string LED lighting system offers possibility to create lighting runs of any lenght. Our system contains of many different modules which can be connected together according to project and customer requirements. Different set up of lighting fixtures and equipment is possible. Number of inserts used per each STRING SYSTEM run is up to customer/project requirements. Inserts can be mounted one after another in long lighting runs or separated with PROFI COVER of any length. STRING INSERT is offered with different types of lenses which provide wide selection of optics. Standard EVG ballast, DALI on request. Universal 3 phase track system is used as a mounting base for any type of Imperial LED track spots. Standard system components presented in this leaflet can be customized according to individual requirements.

Suspended, standard 1,5 m steel wire suspensions included Mounting:

Body material: Aluminium profile

Standard Gray 9006, other RAL Colour: colours on request (please add

RAL code after index number)

Philips / Osram / Tridonic or equivalent LED module included LED module:

Colour temperature: 3000K or 4000K

>80 in standard , other on Colour Rendering Index

request

Electronic driver in standard, Driver: DALI on request

on request - Standard or DALI 3 Emergency unit:

hour emergency unit

Movement sensor: on request Daylight control sensor: on request

Operating temperature 0°C ... +40°C

IP Class: IP20

220-240V 50/60Hz Power:

Lighting direction: Direct

Reflector type: Integrated lens

Symmetric - wide, medium, Light distribution:

narrow or ASymmetric available

Diffuser: N/A

General data: 5 Years standard warranty

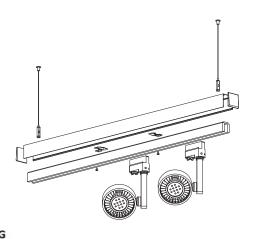
> Different lumen output or wattage available on request

All other technical features such as : Luminaire Efficacy, LOR, Lumen maintenance L/B etc. available in our pricelist

Wattage of products may vary due to constant LED efficacy improvements. Luminous flux & Luminaire Power tolerance

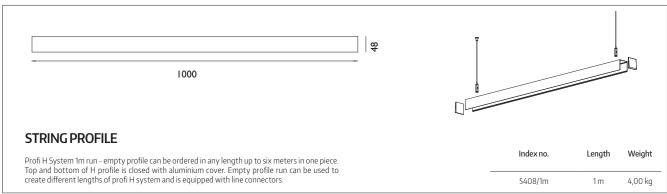
+/- 10%.


System power consumption (LED module & driver) depends on components used

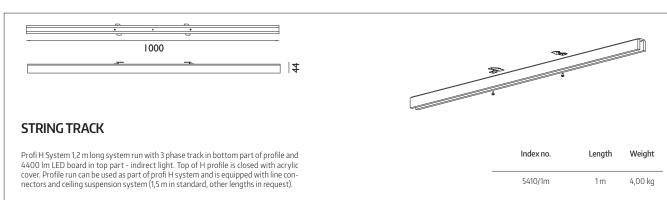


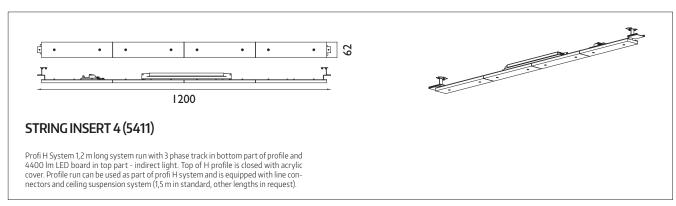
25 Romer Street, Bolton BL2 6BG Tel: 01204 867727 www.marliteuk.co.uk

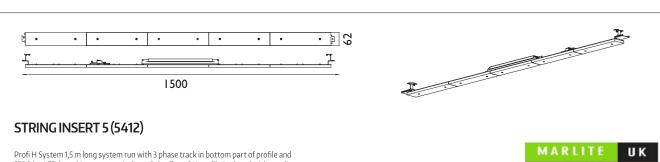












Profi H System 1,5 m long system run with 3 phase track in bottom part of profile and 5500 lm LED board in top part - indirect light. Top of H profile is closed with acrylic cover. Profile run can be used as part of profi H system and is equipped with line connectors and ceiling suspension system (1,5 m in standard, other lengths in request).

25 Romer Street, Bolton BL2 6BG
Tel: 01204 867727
www.marliteuk.co.uk